LEVEL 8

- 3 Bedrooms
- 2 Bathrooms
- 1 Powder Room

INTERIOR AREA: 1,606 SQ. FT. / 149 SQ. M.

TERRACE AREA: 610 SQ. FT. / 57 SQ. M.



BRICKELL SKYLINE



NOT TO SCALE

LEVELS 9 - 18

3 Bedrooms

2 Bathrooms

1 Powder Room

INTERIOR AREA: 1,980 SQ. FT. / 184 SQ. M.

TERRACE AREA: 691 SQ. FT. / 64.19 SQ. M.







NOT TO SCALE

Stated aquare footages and dimensions are measured to the exterior wolls and the centering wolls and in fact vary from the square footage and dimensions that would be determined by using the description and definition of the "Unit" set forth in the Declaration. Which generally work in a fact warry from the square footage and dimensions that would be determined in accordance with these defined unit boundaries, is set forth or Exhibit "2" to the Declaration. Measurements of rooms set forth on this floor plan are generally taken at the farthest points of each given room (as if the room were a perfect restingle), without regard for any cross to or viorations. Accordingly, the or extendingly reflect the final plans and specifications of the actual construction, and all floor plans, specifications and other development are subject to change and will not necessarily accurately reflect the final plans and specifications in fine the evelopment. All depictors are perfectly and the extending of the actual construction, are concepted only and one not necessarily included in each bind "Q".

LEVELS 19 - 61

3 Bedrooms

3 Bathrooms

1 Powder Room

INTERIOR AREA: 2,062 SQ. FT. / 192 SQ. M.

TERRACE AREA: 683 SQ. FT. / 63 SQ. M.







NOT TO SCALE

Stated square footages and dimensions are measured to the exterior walls and the centerine of interior structural components and other common elements.

This method is generally used in sales materials are used in sales materials and in special provided to allow a prospective buyer to component bullize the same method. For your reference, the area of the Unit, determined in accordance with these defined unit boundaries, is set forth on Exhibit "2" to the Declaration. Measurements of rooms set forth on this floor plan are generally token at the farthest points of each given room (as if the room ware a perfect retaining), without regard for any constant or warded to a constant or warded to any constant or warded

RESIDENCE 01 LEVELS 62 - 78 4 Bedrooms 4 Bathrooms 1 Powder Room INTERIOR AREA: 3,495 SQ. FT. / 325 SQ. M. TERRACE AREA: 1,053 SQ. FT. / 98 SQ. M. GREAT ROOM 48'-0" x 21'-6" BRICKELL SKYLINE BALCONY 1,053 SF

NOT TO SCALE

Studed square footages and dimensions are measured to the exterior walls and in fact vary from the square footage and dimensions and the content of the "Unit" set forth in the Declaration (which generally only includes the interior airspace between the perimeter walls and in fact vary from the square footage and dimensions that would be determined by using the description and definition of the "Unit" set forth in the Declaration (which generally value in sales amotered as a motered as a motered

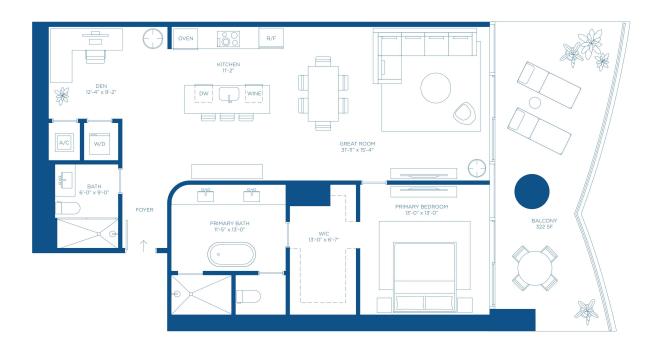
SIMPSON PARK

LEVEL 8

1 Bedroom Den 2 Bathrooms

INTERIOR AREA: 1,318 SQ. FT. / 122 SQ. M.

TERRACE AREA: 322 SQ. FT. / 30 SQ. M.



BRICKELL SKYLINE



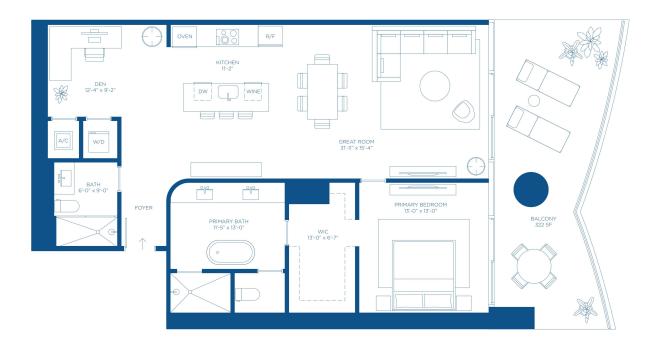
NOT TO SCALE

LEVELS 9 - 18

1 Bedroom Den 2 Bathrooms

INTERIOR AREA: 1,318 SQ. FT. / 122 SQ. M.

TERRACE AREA: 322 SQ. FT. / 30 SQ. M.



BRICKELL SKYLINE



NOT TO SCALE

LEVELS 19 - 61

2 Bedrooms Den 3 Bathrooms

INTERIOR AREA: 1,910 SQ. FT. / 177 SQ. M.

TERRACE AREA: 530 SQ. FT. / 49 SQ. M.





NOT TO SCALE

Stated square footages and dimensions are measured to the exterior walls and the centerine of interior demandaries of the exterior walls and the centerine of interior demandaries of the exterior walls and the centerine of interior demandaries of the exterior walls and the centerine of interior demandaries of the exterior walls and the common elements.
This method is generally used in sales materials are interior demandaries of the exterior walls and the provided to allow a prospective buyer to components and other common interior products and the provided to allow a prospective buyer to component the Unit, determined in accordance with these defined unit boundaries, is set forth on Exhibit "3" to the Declaration. Measurements of rooms set forth on this floor plan are generally token at the forthest points of each given room (as if the room were a perfect retangled, without regard for any cutous to a visuable wall with must be added to those day in multiplying the state of the common accordance with these defined unit boundaries, is set forth on Exhibit "3" to the Declaration. Measurements of rooms set forth on this floor plan are generally token at the forthest points of each given room (as if the room were a perfect retangled, without regard of a product of the exhibit wall with units in other common accordance with these defined unit boundaries, is set forth on Exhibit "3" to the Declaration. Measurements of rooms set forth on this floor plan are generally token at the forthest points of a position of the development.

All depictions of appliances, counters, soffins, floor coverings and other metters of detail, including, without limitation, items of finish and decoration, are conceptual only and are not necessarily included in each limit. Q

LEVELS 62 - 78

2 Bedrooms Den 3 Bathrooms

INTERIOR AREA: 1,840 SQ. FT. / 171 SQ. M.

TERRACE AREA: 512 SQ. FT. / 48 SQ. M.



BRICKELL SKYLINE



NOT TO SCALE

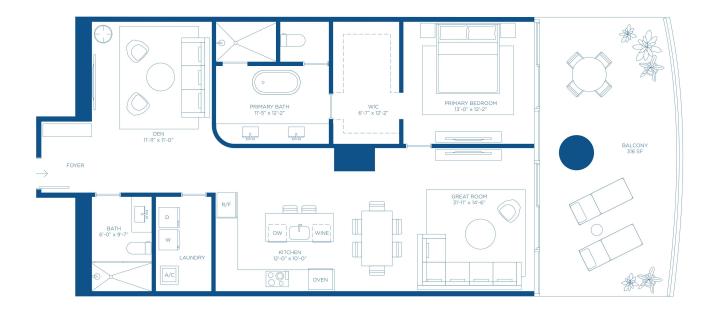
Studed square footages and dimensions are measured to the exterior walls and the centerline of interior structural components and other common elements).
This method is generally used in sales amorterials are installed in secondaries of the exterior walls and in fact vary from the square footage and dimensions that would be determined by using the description and definition of the "Unit" set forth in the Declaration (which generally used in sales amorterials and is provided to allow a prespective buyer to component the Units with units in office acts of the Unit, determined in accordance with these defined unit boundaries, is set forth on Exhibit" 2" to the Declaration. Measurements of rooms set forth on this floor plan are generally token at the farthest points of each given room (as if the room were a perfect rectangle), whost arget and for any custost or varied color about plan and with a fall dimensions are resulted to change and will not necessarily accurately reflect the final plans and sepecifications for the development. All depictions of appliances, counters, soffits, floor coverings and other matters of detail, including, without limitation, reconceptual only and are not necessarily included in each Unit. Q

LEVEL 8

1 Bedroom Den 2 Bathrooms

INTERIOR AREA: 1,318 SQ. FT. / 122 SQ. M.

TERRACE AREA: 316 SQ. FT. / 29 SQ. M.







NOT TO SCALE

Stated square footages and dimensions are measured to the exterior walls and the centerine of interior demandaries of the exterior walls and the centerine of interior demandaries of the exterior walls and the centerine of interior demandaries of the exterior walls and the centerine of interior demandaries of the exterior walls and the common elements.
This method is generally used in sales materials are interior demandaries of the exterior walls and the provided to allow a prospective buyer to components and other common interior products and the provided to allow a prospective buyer to component the Unit, determined in accordance with these defined unit boundaries, is set forth on Exhibit "3" to the Declaration. Measurements of rooms set forth on this floor plan are generally token at the forthest points of each given room (as if the room were a perfect retangled, without regard for any cutous to a visuable wall with must be added to those day in multiplying the state of the common accordance with these defined unit boundaries, is set forth on Exhibit "3" to the Declaration. Measurements of rooms set forth on this floor plan are generally token at the forthest points of each given room (as if the room were a perfect retangled, without regard of a product of the exhibit wall with units in other common accordance with these defined unit boundaries, is set forth on Exhibit "3" to the Declaration. Measurements of rooms set forth on this floor plan are generally token at the forthest points of a position of the development.

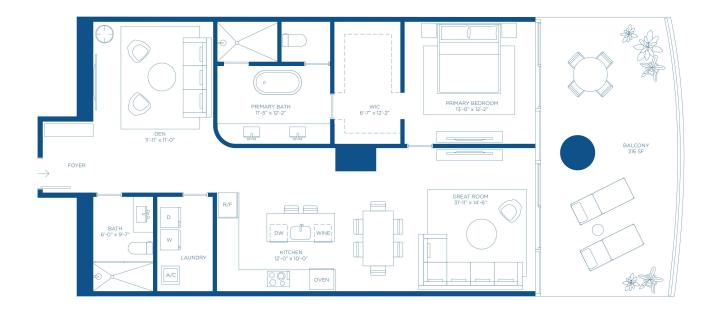
All depictions of appliances, counters, soffins, floor coverings and other metters of detail, including, without limitation, items of finish and decoration, are conceptual only and are not necessarily included in each limit. Q

LEVELS 9 - 18

1 Bedroom Den 2 Bathrooms

INTERIOR AREA: 1,318 SQ. FT. / 122 SQ. M.

TERRACE AREA: 316 SQ. FT. / 29 SQ. M.



BRICKELL SKYLINE



NOT TO SCALE

LEVELS 19 - 61

2 Bedrooms Den 3 Bathrooms

INTERIOR AREA: 1,970 SQ. FT. / 183 SQ. M.

TERRACE AREA: 505 SQ. FT. / 47 SQ. M.





BRICKELL SKYLINE

SIMPSON PARK

NOT TO SCALE

Stated square foolages and dimensions are measured to the exterior walls and the centerline of interior demising walls and in fact vary from the square foolage and dimensions that would be determined by using the description and definition of the "Unit" set forth in the Declaration (which generally only includes the interior airspace between the perimeter walls and excudes all interior structural components and other common elements). This method is generally used in sales materials and is provided to allow a prospective buyer to compare the Unit, and the common elements of the exception of the exterior walls for the exterior walls on the exterior walls on the exterior walls on the exterior walls to the exterior walls on the exterior walls on the exterior walls in other condominism projects that salization is on the exterior walls on the exterior

LEVELS 62 - 78

2 Bedrooms Den 3 Bathrooms

INTERIOR AREA: 1,840 SQ. FT. / 171 SQ. M.

TERRACE AREA: 512 SQ. FT. / 48 SQ. M.



BRICKELL SKYLINE



NOT TO SCALE

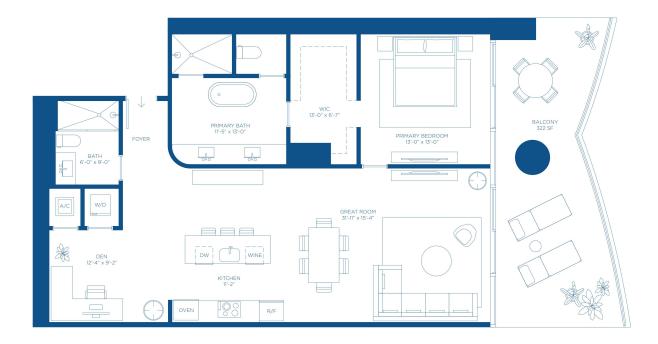
Studed square footages and dimensions are measured to the exterior walls and the centerline of interior structural components and other common elements).
This method is generally used in sales amorterials are installed in secondaries of the exterior walls and in fact vary from the square footage and dimensions that would be determined by using the description and definition of the "Unit" set forth in the Declaration (which generally used in sales amorterials and is provided to allow a prespective buyer to component the Units with units in office acts of the Unit, determined in accordance with these defined unit boundaries, is set forth on Exhibit" 2" to the Declaration. Measurements of rooms set forth on this floor plan are generally token at the farthest points of each given room (as if the room were a perfect rectangle), whost arget and for any custost or varied color about plan and with a fall dimensions are resulted to change and will not necessarily accurately reflect the final plans and sepecifications for the development. All depictions of appliances, counters, soffits, floor coverings and other matters of detail, including, without limitation, reconceptual only and are not necessarily included in each Unit. Q

LEVEL 8

1 Bedroom Den 2 Bathrooms

INTERIOR AREA: 1,318 SQ. FT. / 122 SQ. M.

TERRACE AREA: 322 SQ. FT. / 30 SQ. M.



BRICKELL SKYLINE



NOT TO SCALE

LEVELS 9 - 18

1 Bedroom Den 2 Bathrooms

INTERIOR AREA: 1,318 SQ. FT. / 122 SQ. M.

TERRACE AREA: 322 SQ. FT. / 30 SQ. M.



BRICKELL SKYLINE



NOT TO SCALE

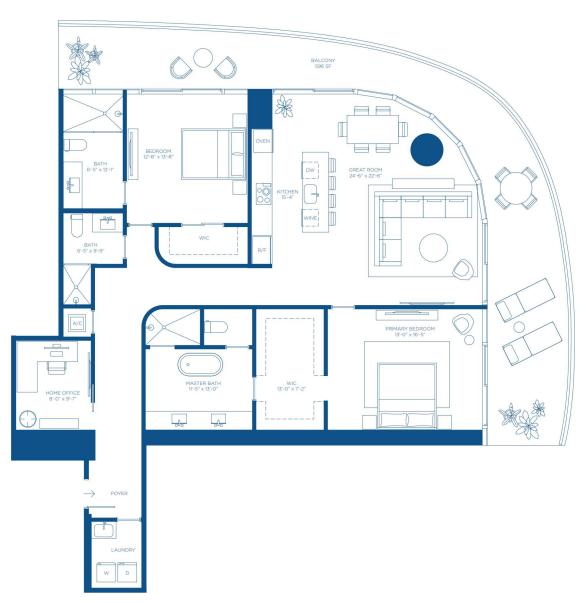
LEVELS 19 - 61

2 Bedrooms Den 3 Bathrooms

INTERIOR AREA: 1,869 SQ. FT. / 174 SQ. M.

TERRACE AREA: 596 SQ. FT. / 55 SQ. M.





NOT TO SCALE

LEVELS 62 - 78

4 Bedrooms

4 Bathrooms

1 Powder Room

INTERIOR AREA: 3,495 SQ. FT. / 325 SQ. M.

TERRACE AREA: 1,053 SQ. FT. / 98 SQ. M.



BRICKELL SKYLINE



SIMPSON PARK

NOT TO SCALE

Studed square footages and dimensions are measured to the exterior walls and in fact vary from the square footage and dimensions and the content of the "Unit" set forth in the Declaration (which generally only includes the interior airspace between the perimeter walls and in fact vary from the square footage and dimensions that would be determined by using the description and definition of the "Unit" set forth in the Declaration (which generally value in sales amotered as a motered as a motered

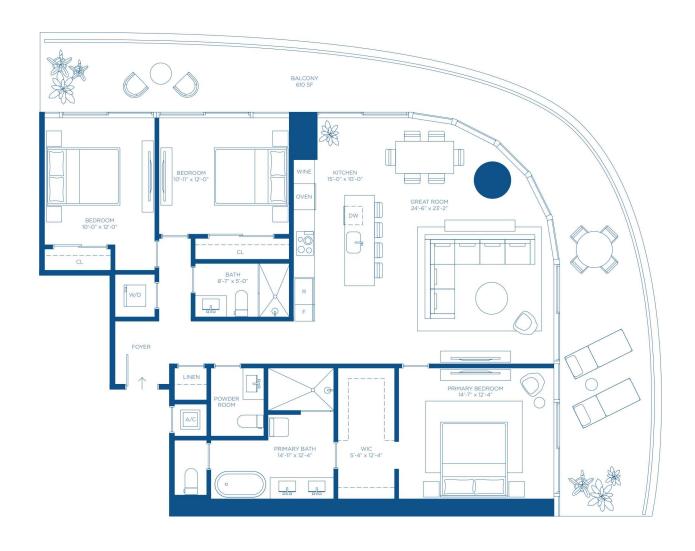
LEVEL 8

- 3 Bedrooms
- 2 Bathrooms
- 1 Powder Room

INTERIOR AREA: 1,606 SQ. FT. / 149 SQ. M.

TERRACE AREA: 610 SQ. FT. / 57 SQ. M.





NOT TO SCALE

Studed square footages and dimensions are measured to the exterior walls and the centerline of interior structural components and other common elements).
This method is generally used in sales amorterials are installed in secondaries of the exterior walls and in fact vary from the square footage and dimensions that would be determined by using the description and definition of the "Unit" set forth in the Declaration (which generally used in sales amorterials and is provided to allow a prespective buyer to component the Units with units in office acts of the Unit, determined in accordance with these defined unit boundaries, is set forth on Exhibit" 2" to the Declaration. Measurements of rooms set forth on this floor plan are generally token at the farthest points of each given room (as if the room were a perfect rectangle), whost arget and for any custost or varied color about plan and with a fall dimensions are resulted to change and will not necessarily accurately reflect the final plans and sepecifications for the development. All depictions of appliances, counters, soffits, floor coverings and other matters of detail, including, without limitation, reconceptual only and are not necessarily included in each Unit. Q

LEVELS 9 - 18

3 Bedrooms

2 Bathrooms

1 Powder Room

INTERIOR AREA: 1,980 SQ. FT. / 184 SQ. M.

TERRACE AREA: 691 SQ. FT. / 64.19 SQ. M.





NOT TO SCALE

Stated square footages and dimensions are measured to the exterior walls and the centerine of interior structural components and other common elements.

This method is generally used in sales materials are used in sales materials and in special provided to allow a prospective buyer to component bullize the same method. For your reference, the area of the Unit, determined in accordance with these defined unit boundaries, is set forth on Exhibit "2" to the Declaration. Measurements of rooms set forth on this floor plan are generally token at the farthest points of each given room (as if the room ware a perfect retaining), without regard for any constant or warded to a constant or warded to any constant or warded

LEVELS 19 - 61

2 Bedrooms Den 2 Bathrooms 1 Powder Room

INTERIOR AREA: 1,408 SQ. FT. / 131 SQ. M.

TERRACE AREA: 502 SQ. FT. / 47 SQ. M.







NOT TO SCALE

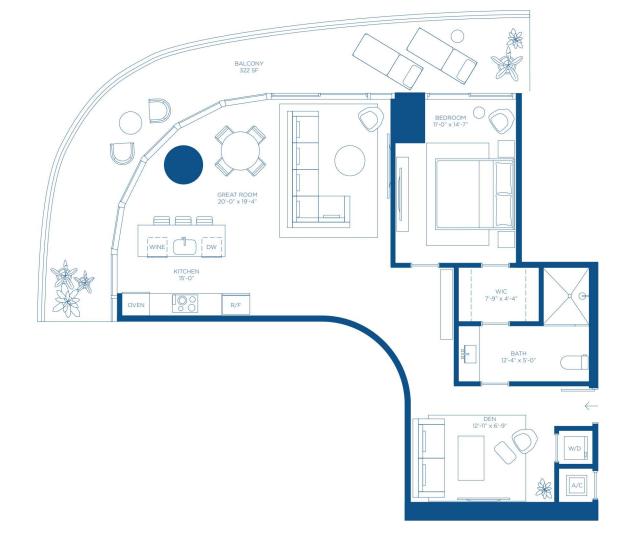
Studed square footages and dimensions are measured to the exterior walls and the centerline of interior demising walls and in fact vary from the square footage and dimensions the two labels and in fact vary from the square footage and dimensions the centerline of interior demising walls and in fact vary from the square footage and dimensions the two labels are recorded in the centerline of interior demising walls and in fact vary from the square footage and dimensions are measured to the exterior walls and is provided to allow a prespective buyer to component the Unit. This method is generally used in sales amorterials and is provided to allow a prespective buyer to component the Unit. The conditions are specifications and in fact vary from the square footage and dimensions are senting the sales and in fact vary from the square footage and dimensions are senting the square footage and dimensions are subject to change and will not necessarily accurately reflect the final plans and specifications for the development. All depictions of applicances, counters, soffits, floor coverings and other matters of detail, including, without limitation, items of finish and decoration, are conceptual only and are not necessarily included in each Unit. Q

LEVEL 8

1 Bedroom 1 Bathroom

INTERIOR AREA: 1,065 SQ. FT. / 99 SQ. M.

TERRACE AREA: 322 SQ. FT. / 30 SQ. M.



BRICKELL SKYLINE



NOT TO SCALE

Stated square footages and dimensions are measured to the exterior walls and the centerine of interior structural components and other common elements.

This method is generally used in sales materials are used in sales materials and in special provided to allow a prospective buyer to component bullize the same method. For your reference, the area of the Unit, determined in accordance with these defined unit boundaries, is set forth on Exhibit "2" to the Declaration. Measurements of rooms set forth on this floor plan are generally token at the farthest points of each given room (as if the room ware a perfect retaining), without regard for any constant or warded to a constant or warded to any constant or warded

LEVELS 9 - 18

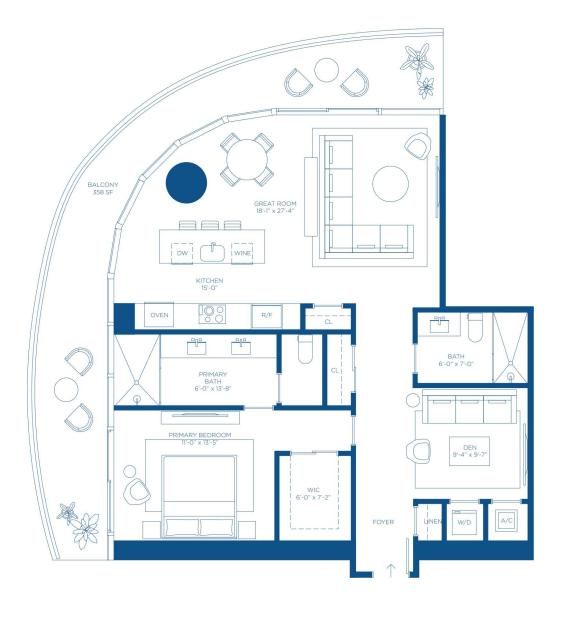
1 Bedroom Den 2 Bathrooms

INTERIOR AREA: 1,204 SQ. FT. / 112 SQ. M.

TERRACE AREA: 358 SQ. FT. / 33 SQ. M.







NOT TO SCALE

Studed square footages and dimensions are measured to the exterior walls and the centerline of interior structural components and other common elements).
This method is generally used in sales amorterials are installed in secondaries of the exterior walls and in fact vary from the square footage and dimensions that would be determined by using the description and definition of the "Unit" set forth in the Declaration (which generally used in sales amorterials and is provided to allow a prespective buyer to component the Units with units in office acts of the Unit, determined in accordance with these defined unit boundaries, is set forth on Exhibit" 2" to the Declaration. Measurements of rooms set forth on this floor plan are generally token at the farthest points of each given room (as if the room were a perfect rectangle), whost arget and for any custost or varied color about plan and with a fall dimensions are resulted to change and will not necessarily accurately reflect the final plans and sepecifications for the development. All depictions of appliances, counters, soffits, floor coverings and other matters of detail, including, without limitation, reconceptual only and are not necessarily included in each Unit. Q

LEVELS 19 - 61

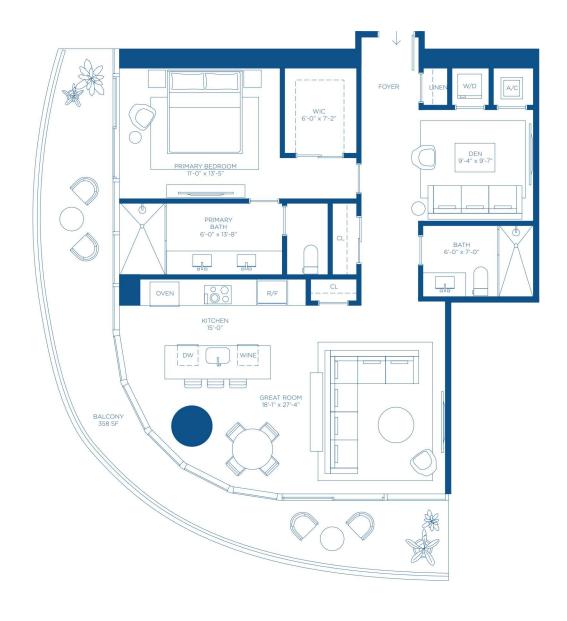
1 Bedroom Den 2 Bathrooms

INTERIOR AREA: 1,204 SQ. FT. / 112 SQ. M.

TERRACE AREA: 358 SQ. FT. / 33 SQ. M.







NOT TO SCALE

Stated square footages and dimensions are measured to the exterior walls and the centerine of interior structural components and other common elements.

This method is generally used in sales materials are used in sales materials and in provided to allow a properties buyer to component the Unit with using in other condenning many provided to allow a prospective buyer to component the Unit with using in other condenning many provided to allow a prospective buyer to component the Unit with using in other condenning many provided to allow a provided to allow and the foot many provided to allow and the foot man

LEVELS 9 - 18

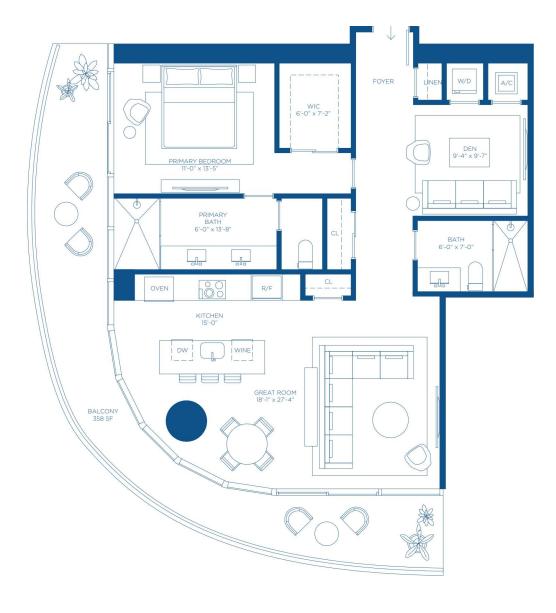
1 Bedroom Den 2 Bathrooms

INTERIOR AREA: 1,204 SQ. FT. / 112 SQ. M.

TERRACE AREA: 358 SQ. FT. / 33 SQ. M.





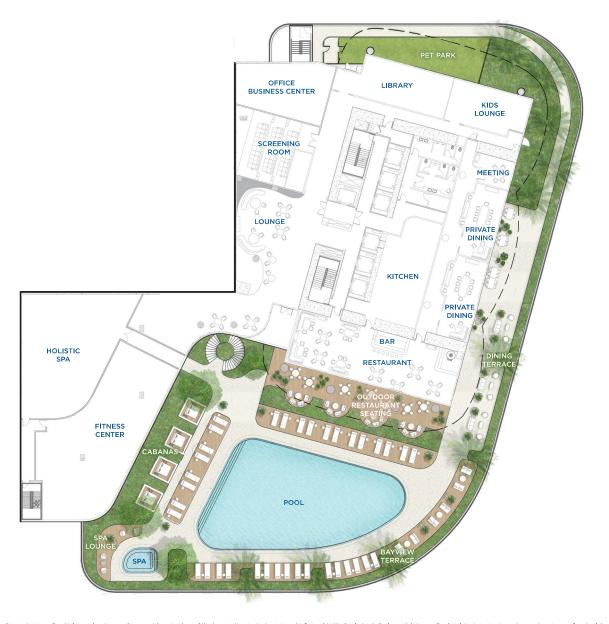


NOT TO SCALE

Stated square footages and dimensions are measured to the exterior walls and the centerine of interior structural components and other common elements.

This method is generally used in sales materials are used in sales materials and in provided to allow a properties buyer to component the Unit with using in other condenning many provided to allow a prospective buyer to component the Unit with using in other condenning many provided to allow a prospective buyer to component the Unit with using in other condenning many provided to allow a provided to allow and the foot many provided to allow and the foot man

7TH FLOOR AMENITIES





NOT TO SCALE

8TH FLOOR AMENITIES





NOT TO SCALE